




Greenstar 4000 Installer guide

Super quiet powerhouse



Greenstar 4000

Created from the DNA of the Greenstar i

Built on the tried, tested and much-loved features of the Greenstar i, the Greenstar 4000 is instantly familiar and yet totally transformed in appearance, performance and installer plus points.

We've raised the bar with the speed and ease of installation, commissioning and servicing, alongside improvements in efficiency and control.







Why install the Greenstar 4000?



Guaranteed 10 years peace of mind³



Easy servicing

Front access to all key components including PRV



SimpleSwitch

With Greenstar i. i Junior and Si



Innovative design

Intuitive full-text colour display and RF control compatibility



Flexible

Pre-piping jig and rear piping as standard



Top performance

Wide modulation range and range rateable to reduce gas consumption

Super quiet powerhouse

With plenty of power, the Greenstar 4000 packs a punch and makes installation a dream.

> The 4000 is an incredible appliance, both in quality and performance.

The 4000 looks great, performs well and is very easy to install.

Jordan @ F&P Plumbing & Heating **West Midlands**



It's easy to install with a great jig to pipe up to.

Adrian @ Jenkins Plumbing & Heating Buckinghamshire

I recommend the 4000 over any boiler, simple to fit and customers are impressed with the design and ease of use.

Tom @ TDS Heating Worcestershire



The boiler that's made of more



SimpleSwitch explained


SimpleSwitch refers to sharing the same positions for the top and bottom wall-frame screws, the pipework positioning, PRV, siphon and flue.

This saves a significant amount of time when replacing a Greenstar i, i Junior or Si boiler





The wall-frame enables pre-piping for all pipe connections before the boiler is hung making installation easier.



Longer flue lengths

One of the key enhancements of the Greenstar 4000, over the Greenstar i, is the flexibility offered with substantially longer flue lengths.

- ► Maximum flue lengths up to 12m (60/100mm), when run horizontally or vertically
- ► Improved flue length reduction on bends of 0.5m (45°) and 1.5m (90°)
- ➤ SimpleSwitch flue adaptor available to allow the same flue hole to be used when directly replacing an i Junior or Si



PRV pre-fit elbow

Supplied with the boiler, the elbow is designed to be angled for SimpleSwitch installations.

By turning the elbow as pictured, the installer can simply connect to existing i Junior, Si or i System PRV pipework that is often difficult to replace.

➤ You will only need to provide one 90 degree copper fitting to link the pipework

Condensate siphon

The large capacity 500ml condensate siphon increases the volume of condensate discharge and significantly reduces the risk of freezing.

- ► Real homeowner peace of mind during cold snaps
- Reduction of potential nuisance call-outs



Front and side panel removal

We've made it incredibly easy to access the internal components of the Greenstar 4000.

- ➤ The front cover can be removed by merely loosening two screws, rather than removing them altogether
- ➤ The boiler has been designed for easy access from the front, however, the right-hand side panel can also be removed

4 Features 5

The boiler that's made of more



Wiring

The wiring connections can be accessed via one, simple, retained screw.

- ➤ The drop-down fascia has a simple wiring layout inherited from our top-of-the-range 8000 model
- ➤ The clear layout of connections makes installing third party controls straightforward and familiar



Primary heat exchanger

Improved modulation decreases gas consumption, cuts energy bills and reduces component wear and tear through lower fan speeds.

- ► Access to burner and heat exchanger baffles by removing just one screw and one bolt
- ➤ A clearly marked, green-capped fan pressure test point indicates where to test for heat exchanger restriction and whether or not cleaning is required

Control key

The Greenstar 4000 is compatible with our industry-first 'RF key' slot-in receiver, which provides wireless RF communication between the boiler and our controls.

► Enables you to quickly and easily fit our wireless Bosch EasyControl, Comfort+ I RF and Comfort+ II RF



Intelligent filling system

The Greenstar 4000 combi is compatible with our Intelligent Filling System.

- ► Unique software ensures the boiler maintains optimum pressure
- ▶ Recognises a significant or sudden leak in the system and prevents the boiler from overfilling. It will also alert the homeowner if the heating system is losing too much pressure





Front access to all components

The Greenstar 4000 can easily be serviced from the front, however for further access:

- ➤ The right-hand panel can be removed to reveal improved side access to the primary heat exchanger, pump and diverter valve
- Access to heat exchanger sensors and electrodes is also improved



Digital and manual pressure guage


A digital pressure gauge is featured on the boiler control display, however a traditional gauge is situated to the side of the hydraulics.

- ► This allows the pressure to be monitored during installation and maintenance even when the power is off
- ➤ To improve access to the boiler's drain valve, the pressure gauge bracket can be easily removed from the structure

6 Features 7

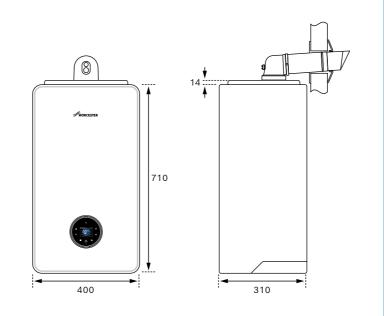
Greenstar 4000

The inside story

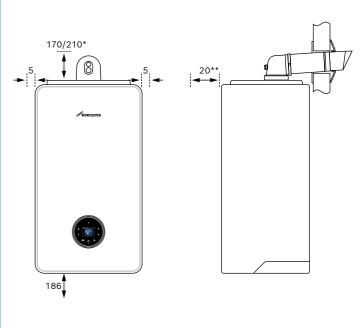


Greenstar 4000 **Technical drawings**

Dimensions (mm)



Clearances (mm)




Maximum flue lengths (mm)




Horizontal

60/100 maximum flue length 12m. 80/125 maximum flue length 21m.



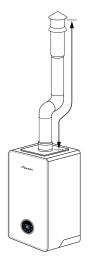
Vertical 60/100 maximum flue length 12m. 80/125 maximum flue length 21m.

* 60/100 = 170mm and 80/125 = 210mm. ** 20mm from a removable cupboard door, 600mm from a fixed surface for servicing. Same clearances for ventilated and unventilated compartments. 450mm front clearance to a fixed surface is permitted if a) 300mm clearance on one side is guaranteed b) the bottom of the boiler is between 1000mm and 1500mm from the ground and c) 450mm front clearance is maintained from ground level to boiler.



Upwards & horizontal

Each bend used has an equivalent straight flue length. 1.5m must be reduced from the maximum flue length per each 90° bend after the first elbow. In this instance the 60/100 maximum flue length would be 10.5m.



Vertical 2x45 degree

Each bend used has an equivalent straight flue length. 0.5m must be reduced from the maximum flue length per each 45° bend. In this instance the 60/100 maximum flue length would be 11m.

Greenstar 4000 **Technical data**

Boiler type	Combi		System				
Model	25kW	30kW	12kW	15kW	18kW	21kW	24kW
Output kW to Central Heating	3kW -	· 24kW	1.9 – 12kW	1.9 – 15kW	3kW – 18kW	3kW – 21kW	3kW - 24kW
Horizontal and vertical max. flue length (60/100mm)	12m		16m 12m				
Horizontal and vertical max. flue length (80/125mm)	21m		20	20m 21m			
Height	724mm**		724mm**				
Width	400mm		400mm				
Depth	310mm		310mm				
Clearance above boiler (60/100; 80/125)	170; 210mm		170; 210mm				
Clearance from sides of boiler	5mm		5mm				
Clearance below boiler	186mm		186mm				
Clearance from front of boiler	450/600mm***		450/600mm***				
Clearance from front (to a removable door)	20mm****		20mm****				
Combi flow rate at the hot water tap (40°C rise†)	9 l/min	10.8 l/min			N/A		
Combi flow rate at the hot water tap (35°C rise)	10.2 l/min	12.3 l/min			N/A		
ErP Space Heating Efficiency Class	A / 94%		A / 94%				
Combi ErP Water Heating Efficiency Class	А		N/A				
Minimum static mains pressure for maximum flow rate	1.0bar	1.2bar			N/A		
Sound Power level	45d	B(A)	42dB(A)	43dB(A)	45dB(A)	44dB(A)	45dB(A)

Greenstar 4000 **Parts**

Combi	
Greenstar 4000 25kW Combi NG	7 733 600 371
Greenstar 4000 30kW Combi NG	7 733 600 373
Greenstar 4000 25kW Combi LPG	7 733 600 372
Greenstar 4000 30kW Combi LPG	7 733 600 374
System	
Greenstar 4000 12kW System NG	7 733 600 377
Greenstar 4000 15kW System NG	7 733 600 379
Greenstar 4000 18kW System NG	7 733 600 381
Greenstar 4000 21kW System NG	7 733 600 383
Greenstar 4000 24kW System NG	7 733 600 385
Greenstar 4000 12kW System LPG	7 733 600 378
Greenstar 4000 15kW System LPG	7 733 600 380
Greenstar 4000 18kW System LPG	7 733 600 382
Greenstar 4000 21kW System LPG	7 733 600 384
Greenstar 4000 24kW System LPG	7 733 600 386
100mm Flues	
Standard telescopic flue & terminal (350 - 570mm)	7 716 191 082
Long telescopic flue kit (570 - 790mm)	7 716 191 171
Vertical 1,090mm BF kit (inc. adaptor)	7 719 002 430
Extension flue kit (960mm)	7 716 191 083
2m flue extension	7 716 191 172
Short flue extension (220mm)	7 716 191 133
90° flue bend	7 716 191 084
45° flue bend x 2	7 716 191 085
Support bracket kit	7 716 191 177
4000 SimpleSwitch flue adaptor 60/100mm	7 733 601 245
125mm Flues	
Standard telescopic flue & terminal (405 - 600mm)	7 719 003 702
Vertical 1,365mm BF kit (inc. adaptor)	7 719 002 431
Extension flue kit (960mm)	7 719 003 666
	1 1 19 003 000
90° flue bend	7 719 003 664

7 719 003 665

Controls	
Bosch EasyControl (White)	7 736 701 341
Bosch EasyControl (Black)	7 736 701 392
Bosch EasyControl RF Key	7 738 113 610
Bosch EasyControl Table Stand	7 736 701 576
Comfort+ I RF	7 738 112 323
Comfort+ II RF	7 738 112 324
System Care Packs	
Wireless Bosch EasyControl System Care Pack (white)	7 733 600 433
Greenstar Connected System Care Pack	7 733 601 377
Greenstar Comfort+ II RF System Care Pack	7 733 600 401

7 733 601 289
7 733 600 266
7 733 600 236
7 733 600 237
7 733 600 476
7 716 192 610
7 738 112 911
7 733 601 251
7 733 601 314
7 733 601 250
7 733 601 316

Unvented Cylinders	
Green Storage WB Range Unvented 90l	7 733 601 298
Green Storage WB Range Unvented 120l	7 733 601 299
Green Storage WB Range Unvented 150l	7 733 601 300
Green Storage WB Range Unvented 180l	7 733 601 301
Green Storage WB Range Unvented 210l	7 733 601 302
Green Storage WB Range Unvented 250l	7 733 601 303
Green Storage WB Range Unvented 300l	7 733 601 304
Green Storage WB Range Unvented Solar 180l	7 733 601 306
Green Storage WB Range Unvented Solar 210l	7 733 601 307
Green Storage WB Range Unvented Solar 250l	7 733 601 308
Green Storage WB Range Unvented Solar 300l	7 733 601 309

10 Technical data Parts 11

45° flue bend

^{**} Side panel height = 710mm. Boiler valves fully enclosed and hidden from vision.

*** 600mm from a fixed surface for servicing. Same clearances for ventilated and unventilated compartments. 450mm front clearance to a fixed surface is permitted if: a) 300mm clearance on one side is guaranteed, b) the bottom of the boiler is between 1000mm and 1500mm from the ground and c) 450mm front clearance is

maintained from ground level to boiler.

**** 20mm from a removable cupboard door, 600mm from a fixed surface for servicing. Same clearances for ventilated and unventilated compartments. 450mm front clearance to a fixed surface is permitted if a) 300mm clearance on one side is guaranteed b) the bottom of the boiler is between 1000mm and 1500mm from the ground and c) 450mm front clearance is maintained from ground level to boiler.

† Designed flow rate.

Get in touch

Sales

Tel: 0330 123 9669

Email: sales.bosch@uk.bosch.com

Technical Helpline (Pre & Post Sales)

Tel: 0330 123 3366

Email: technical-advice@uk.bosch.com

Spare Parts

Tel: 0330 123 9779

Email: spares.mailbox@uk.bosch.com

Controls Helpline

Tel: 0330 123 3641



Training

Tel: 0330 123 0166

Email: training@uk.bosch.com worcester-bosch.co.uk/eacademy

Share

We would love to see your installations!

- (f) Worcester Bosch Professional
- @WorcesterBoschProfessional
- @WorcesterBosch
- in Worcester Bosch
- WorcesterBoschHeating

Worcester Bosch

Cotswold Way Warndon Worcester WR4 9SW

worcester-bosch.co.uk

Calls to and from Bosch Thermotechnology Ltd may be recorded for training and quality assurance purposes. Worcester Bosch is a brand name of Bosch Thermotechnology Ltd. This brochure is accurate at the date of printing, but may be superseded and should be disregarded if specification and/or appearances are changed in the interest of continued improvement. The statutory rights of the consumer are not affected.

